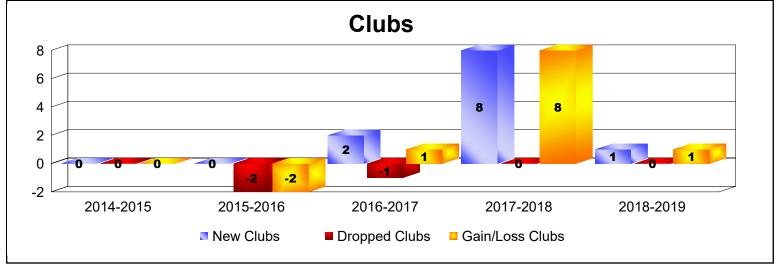
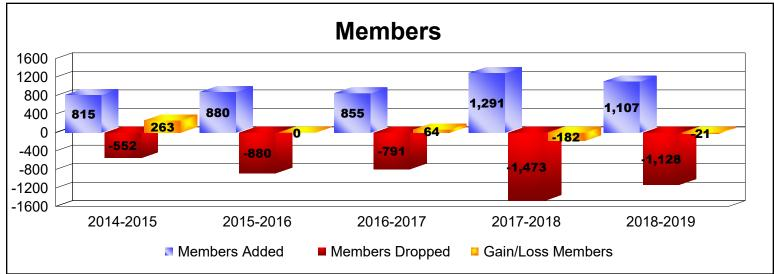
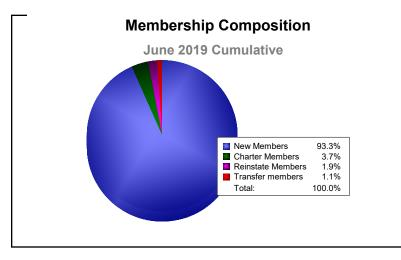
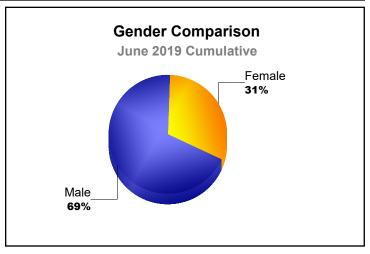
District 300C2 As of June 2019 Cumulative

Year	New Clubs	Dropped Clubs	Gain/ Loss Clubs	New Members	Charter Members	Reinstate Members	Transfer Members	Total Member Added	Total Members Dropped	Gain/ Loss Members
2014-2015	0	0	0	796	1	11	7	815	-552	263
2015-2016	0	-2	-2	848	0	28	4	880	-880	0
2016-2017	2	-1	1	751	83	11	10	855	-791	64
2017-2018	8	0	8	923	339	23	6	1291	-1473	-182
2018-2019	1	0	1	1033	41	21	12	1107	-1128	-21
Average	2	-1	2	870	93	19	8	990	-965	25









MBR0065 Page 1 of 1 10/23/2019 1:29:18PM